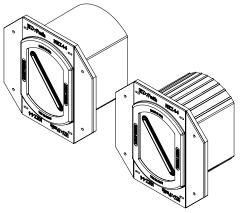
INSTALLATION INSTRUCTIONS

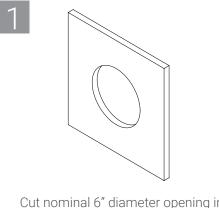


Series 44NEZ Smoke and Acoustical Pathway (Part Numbers: NEZ44, NEZ44-W) For use in non-fire-rated construction only

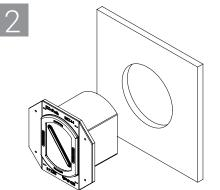
3



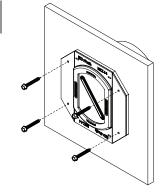
Parts Included (Not to Scale)



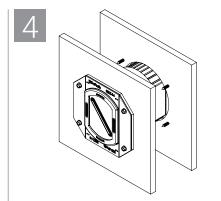
Cut nominal 6" diameter opening in wall.



Install outer shell with gasketing into opening.



Secure device to wall using 4 screws (Not Included).



Repeat steps 1-3 on opposite side of wall using inner shell. Inner shell slides into outer shell within wall.

Note: For more information on firestop installation, refer to ASTM E3157.



Specified Technologies Inc. Somerville, NJ 08876 USA



Page 1 of 1 Warranty: www.stifirestop.com/legal/warranty Made in USA • Printed in USA ZIS1290 3059